### LEGISLATIVE APPROPRIATIONS REQUEST for Fiscal Years 2022 and 2023

Submitted to the Office of the Governor, Budget Division, and the Legislative Budget Board

BY



### **TABLE OF CONTENTS**

Administrator's Statement

Caseload Chart

Organizational Chart

Certificate of Dual Submission

Summary of Base Request by Strategy	2.A
Summary of Base Request by Method of Finance	2.B
Summary of Base Request by Object of Expense	2.C
Summary of Base Request Objective Outcomes	2.D
Summary of Exceptional Items Request	2.E
Summary of Total Request by Strategy	2.F
Summary of Total Request Objective Outcomes	2.G
Strategy Request	3. A
Exceptional Item Request Schedule	4.A
Exceptional Items Strategy Allocation Schedule	4. B
Exceptional Items Strategy Request	4.C
Historically Underutilized Business Supporting Schedule	
Direct Administrative and Support Costs	7.B

87th Regular Session, Agency Submission, Version 1 Automated Budget and Evaluation System of Texas (ABEST)

## 242 State Commission on Judicial Conduct

The State Commission on Judicial Conduct ("SCJC") is comprised of thirteen members: six judicial members appointed by the Supreme Court of Texas, two attorney members appointed by the State Bar of Texas, and five public members (who are neither judges nor attorneys) appointed by the Office of the Governor. The current members of the Commission include:

Honorable David C. Hall, Chair County Court at Law Judge Member Sweetwater, TX

Mr. Ronald Bunch, Vice Chair Attorney Member

Waxahachie, TX

Honorable David M. Patronella Justice of the Peace Member Houston, TX

Honorable Ruben Reyes District Judge Member

Lubbock, TX

Honorable David Schenck Fifth Court of Appeals Judge Member

Dallas, Tx

Mr. Patrick Maguire

Municipal Court Judge Member

Kerrville, TX

Mr. Steven Fischer Attorney Member El Paso, TX

Ms. Valerie Ertz Public Member

Dallas, TX

Mr. Sujeeth Draksharam Public Member

87th Regular Session, Agency Submission, Version 1 Automated Budget and Evaluation System of Texas (ABEST)

## 242 State Commission on Judicial Conduct

Sugarland, TX

Mr. Darrick McGill Public Member Georgetown, TX Mr. Frederick Tate Public Member Colleyville, TX

Mrs. Janis Holt Public Member Silsbee, TX The mission of the SCJC is to promote public confidence in the integrity, independence, and impartiality of the judiciary while encouraging judges to maintain high ethical standards of conduct on and off the bench. The primary method for achieving this mission is through the investigation of allegations of judicial misconduct or disability. disciplinary action against a judge through (i) a private or public sanction and/or an order of additional education; (ii) a suspension order; (iii) acceptance of a voluntary In appropriate cases where there is sufficient evidence that a willful or persistent violation of the Texas Code of Judicial Conduct has occurred, the SCJC may take resignation agreement; or (iv) formal public proceedings that could result in a judge's public sanction, censure, or a recommendation for removal from office.

## I. Introduction: Workload Increases, FY 2015-2020

During FY 2019, the SCJC experienced a significant increase in total workload in two areas: complaints continued to increase, and the number of external proceedings also increased dramatically.

### A. Increase in Filed Complaints

Over the last four years, the number of filings received by the Commission have dramatically increased. The following shows the number of filings received, dispositions and total caseload for each fiscal year since 2015.

FY	Filings	Dispositions	Caseload
15	1,066	1,245	477
16	1,193	1050	625
17	1,535	1,333	827
18	1,595	1,661	947
19	1,849	1,694	908

87th Regular Session, Agency Submission, Version 1 Automated Budget and Evaluation System of Texas (ABEST)

## 242 State Commission on Judicial Conduct

05	1,176	1,292	1,409
1,230(ii) 1,2	1,723	1,802	1,882
		2,239	
20	21	22	23

In order to ensure conservative forecasting estimations, the projections for FY 2022-2023 assume annual growth rates of 3% for filings and 4% for dispositions.

## B. External Proceedings (Special Courts of Review)

The agency has also borne significant time and expense due to an increase in the number of external proceedings, including filing charges in five Special Courts of Review.

### (1) Special Courts of Review

A Special Court of Review is the process by which a judge may appeal a sanction issued by the Commission and is governed by Chapter 33.034 of the Texas Government proceedings, and Staff prepared and filed a formal charge in each of the five cases. One judge dismissed the complaint prior to the Final Hearing, two went to Final Hearing and two remain pending. (iii) These Special Courts of Review proceedings consumed an estimated 360 hours of Agency Staff time during FY 2019-2020. Code. Between FY 2019 - 2020, five judges sanctioned by the Commission exercised this statutory right. All five cases required preparation of a transcript of the

Based primarily on these issues, and others described below, the Commission is requesting two Exceptional Items, as follows:

Funding for Outside Counsel Fees/Review of Commission Decisions: \$100,000/\$200,000 Biennium

through August 31, 2020, the SCIC paid approximately \$4,500 out of its own budget to cover the costs of litigation and the work of outside counsel in the defense of these On January 9, 2020 and March 19, 2020, respectively, the Office of the Attorney General (OAG) declined to represent the SCJC in two separate lawsuits challenging the Commission's authority to discipline for certain conduct and requesting declaratory judgments - one in State court and one in Federal court. From January 9, 2020 lawsuits.

throughout the FY 2022-2023 biennium. The SCJC has no way to predict when either of the cases will be tried on the merits, what the cost will be to defend the cases at Outside counsel has not yet resolved either case. (iv) The costs to defend the SCJC in these pending cases and possible related appeals will continue to accrue trial and on appeal, or if the OAG will decline to represent the SCJC in other such, future external litigation.

Additionally, the SCJC must continue to address litigation costs related to reviews of its decisions sought by judges who have received sanctions from the Commission, via Special Courts of Review. As with the above-described external litigation, the SCJC cannot predict when such cases will arise (as that is within the control of the (expert and/or fact witnesses), and service of process fees. Since January 1, 2018, thirteen (13) such proceedings have been initiated by judges seeking review of a subject judges), or what the costs associated with those cases will amount to, but those costs will include, at least; hearing transcripts, subpoena fees, witness fees Commission decision.

87th Regular Session, Agency Submission, Version I Automated Budget and Evaluation System of Texas (ABEST)

## 242 State Commission on Judicial Conduct

Funding for One Additional Investigator Position: \$50,000 Annual/\$100,000 Biennium

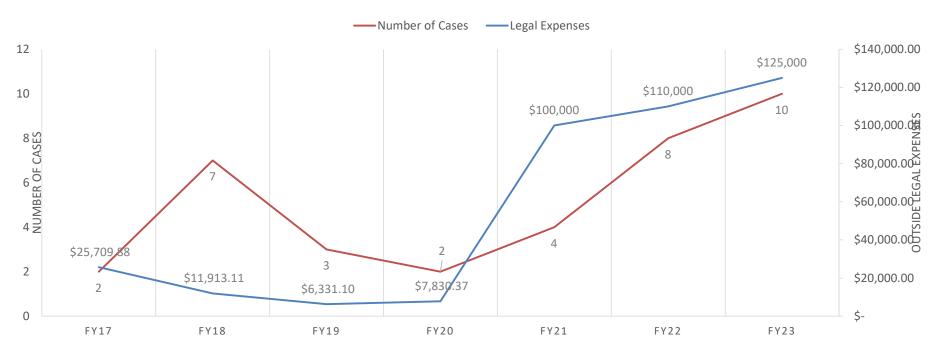
review of social media involving the conduct of judges. Having an investigator whose job duties would include, but would not be limited to, actively monitoring various The SCJC would greatly benefit from the addition of an investigator staff position to handle an ever-increasing caseload and to conduct a more regular and standard social media platforms would allow the SCJC to identify and address more cases involving potential judicial misconduct.

pursue a more regular and standard review of judicial social media activity utilizing various social media platforms, would reduce the delay in resolving judicial misconduct In addition to the Chief Investigator, 2 staff investigators, and 1 investigator/screener currently share the responsibility of handling a pending caseload of more than 600 cases requiring preliminary investigations. The ability of an additional staff investigator to take over a share of the preliminary investigations currently pending and to cases and ensure high quality preliminary investigations that provide the SCJC with the best information needed to make the most informed decisions regarding the appropriate action.

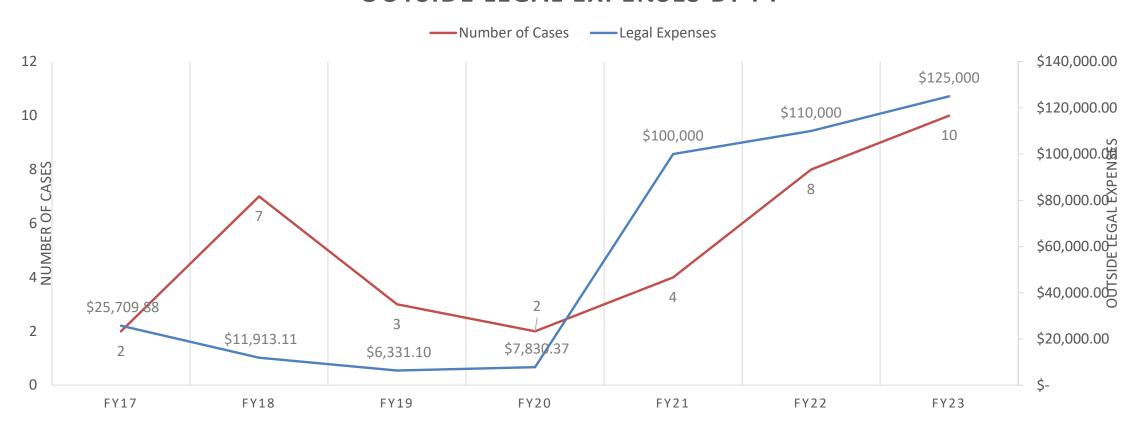
### Footnotes:

- (i) Due to the COVID-19 Pandemic, Governor Gregg Abbott's Executive Orders and the Texas Supreme Court's Emergency Orders delaying all nonessential court proceedings, the SCJC experienced a brief decline in the number of complaints filed with the agency
- (ii) On May 8, 2020 the Office of Court Administration (OCA), the information technology provider (IT) for the appellate courts and state judicial agencies within the months. OCA provided a temporary means to enable the SCJC to continue its functions, but the agency's case management system is still in the process of being fully Texas judicial branch, including the SCJC, experienced a Ransomware attack which disabled the SCJC's network including websites and servers for approximately 3 restored. The number represents a decline in dispositions due to the pandemic and the ransomware attack.
- (iii) Due to the Coronavirus (COVID-19) pandemic and the Governor Abbott's declaration of a state of disaster for all Texas Counties on March 13, 2020, and the Supreme Court of Texas's First Emergency Order regarding COVID-19 State of Disaster, the Special Courts of Review abated the proceedings until further notice.
- (iv) (1) Cause No. D-1-GN-20-003926, Diane Hensley, on Behalf of Herself and Others Similarly Situated vs. State Commission on Judicial Conduct, et. al. was originally filed on December 17, 2019 and is currently pending in the 459th Judicial District Court in Travis, County; and, (2) Cause No. 4:20-cv-00253-P, Brian Keith Umphress vs. David Hall, et. al. was filed on March 18, 2020 and is currently pending before the United States District Court for the Northern District of Texas, Fort Worth Division.

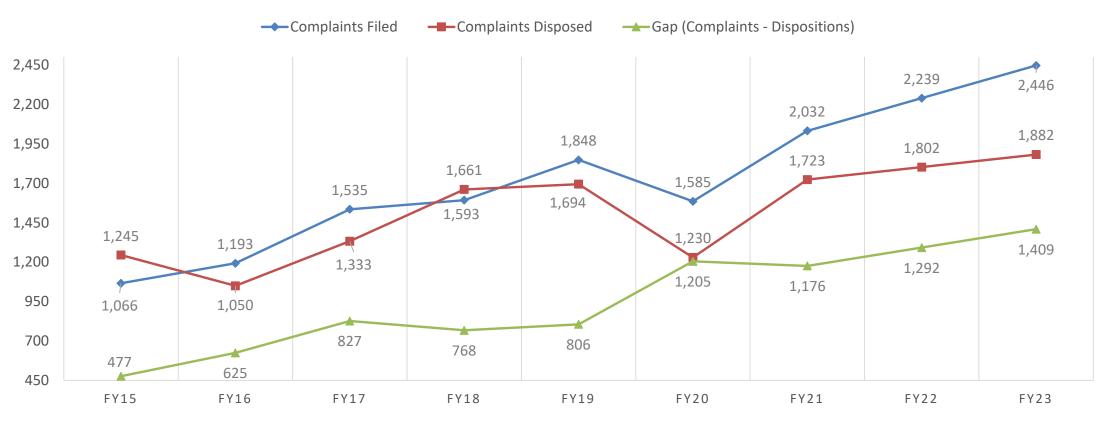
### **OUTSIDE LEGAL EXPENSES BY FY**

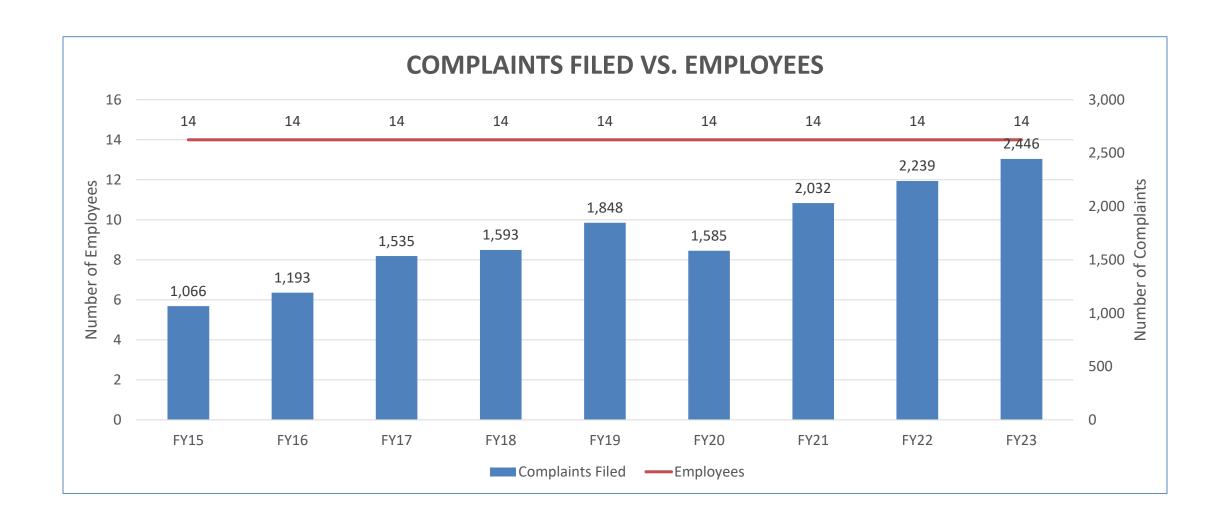


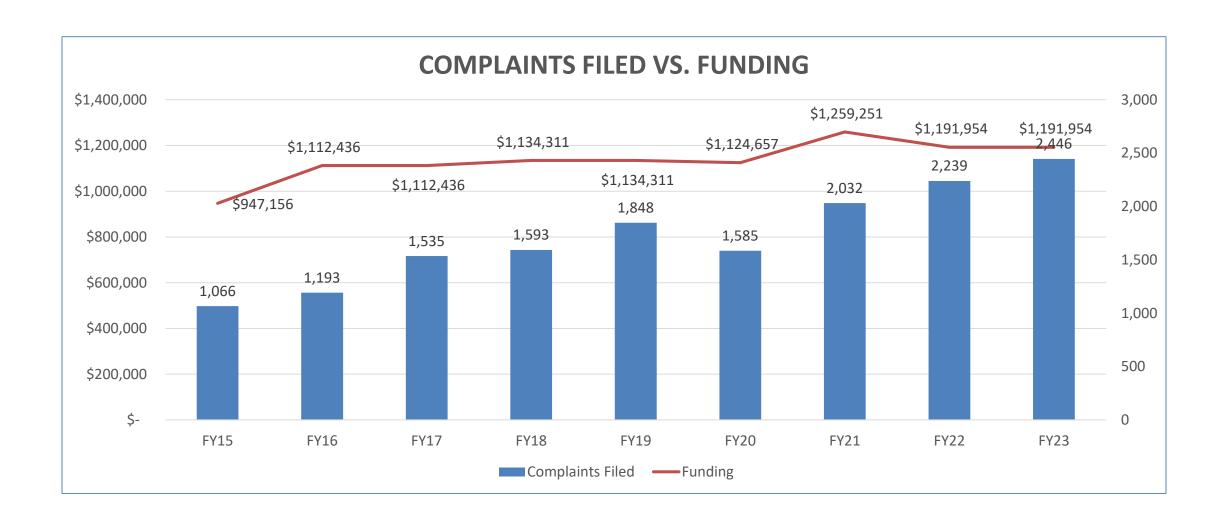
### **OUTSIDE LEGAL EXPENSES BY FY**

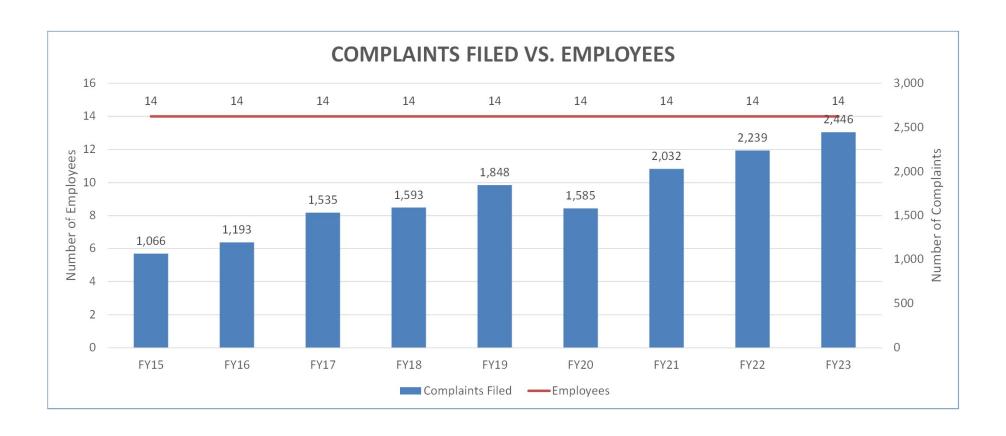


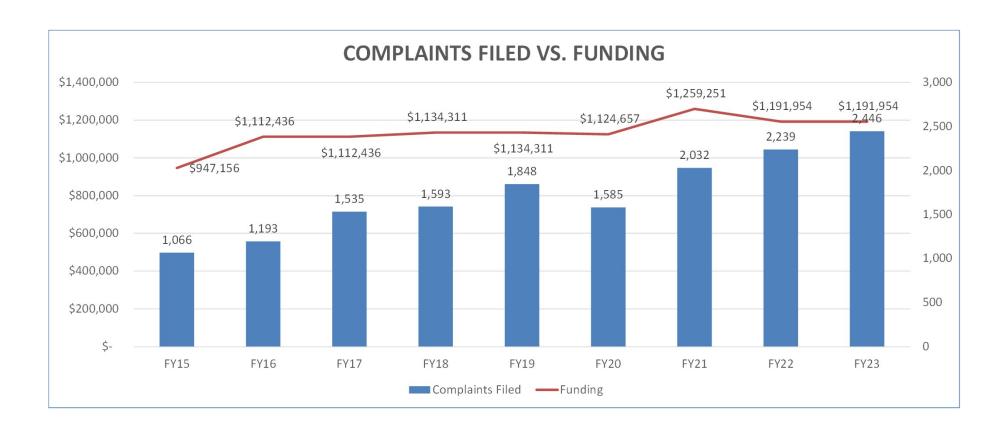
### COMPLAINTS, DISPOSITIONS AND CASELOADS BY FY



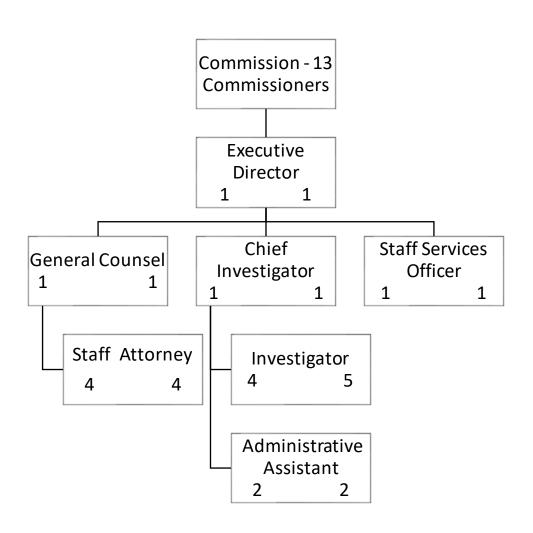








### State Commission on Judicial Conduct Organizational Chart





### CERTIFICATE

Agency Name State Commission on Judicial Conduct

This is to certify that the information contained in the a the Legislative Budget Board (LBB) and the Governor' accurate to the best of my knowledge and that the elect Budget and Evaluation System of Texas (ABEST) and Submission application are identical.	's Office Budget Division (Governor's Office) is ronic submission to the LBB via the Automated
Additionally, should it become likely at any time that the LBB and the Governor's Office will be notified in (2020–21 GAA).	
Chief Executive Officer or Presiding Judge	Board or Commission Chair
Januare Status ham	PhydClaul Signature
Towns 1 II I	
Jacqueline Habersham Printed Name	DavidHall Printed Name
Executive Director Title	Commission Chair
9   11   20 Date	9 11 2020 Date
Chief Financial Officer  Rathyn Calchel  Signature	
Kathryn Crabtree Printed Name	
Staff Services Officer Title Q////2020 Date	

### **Budget Overview - Biennial Amounts**

### 87th Regular Session, Agency Submission, Version 1 Automated Budget and Evaluation System of Texas (ABEST)

			242 State	ate Commission on Judicial Co Appropriation Years: 2022-23	242 State Commission on Judicial Conduct Appropriation Years: 2022-23	nct					EXCEPTIONAL
	GENERAL REVENUE FUNDS	NUE FUNDS	GR DEDICATED	САТЕD	FEDERA	FEDERAL FUNDS	OTHER	OTHER FUNDS	ALL FUNDS	SON	ITEM FUNDS
	2020-21	2022-23	2020-21	2022-23	2020-21	2022-23	2020-21	2022-23	2020-21	2022-23	2022-23
Goal: 1. Administration and											
1.1.1. Administration And Enforcement		2,383,908							2,383,908	2,383,908	306,000
Total, Goal	2,383,908	2,383,908							2,383,908	2,383,908	306,000
Total, Agency	2,383,908	2,383,908							2,383,908	2,383,908	306,000
Total FTEs									14.0	14.0	15.0

## 2.A. Summary of Base Request by Strategy

87th Regular Session, Agency Submission, Version 1

Automated Budget and Evaluation System of Texas (ABEST)

242 State Commission on Judicial Conduct

Goal / Objective / STRATEGY	Exp 2019	Est 2020	Bud 2021	Req 2022	Req 2023
1 Administration and Enforcement					
1 Administration and Enforcement					
1 ADMINISTRATION AND ENFORCEMENT	1,190,946	1,024,657	1,359,251	1,191,954	1,191,954
TOTAL, GOAL 1	\$1,190,946	\$1,024,657	\$1,359,251	\$1,191,954	\$1,191,954
TOTAL, AGENCY STRATEGY REQUEST	\$1,190,946	\$1,024,657	\$1,359,251	\$1,191,954	\$1,191,954
TOTAL, AGENCY RIDER APPROPRIATIONS REQUEST*				08	80
GRAND TOTAL, AGENCY REQUEST	\$1,190,946	\$1,024,657	\$1,359,251	\$1,191,954	\$1,191,954
METHOD OF FINANCING:					
General Revenue Funds:					
1 General Revenue Fund	1,190,946	1,024,657	1,359,251	1,191,954	1,191,954
SUBTOTAL	\$1,190,946	\$1,024,657	\$1,359,251	\$1,191,954	\$1,191,954
TOTAL, METHOD OF FINANCING	\$1,190,946	\$1,024,657	\$1,359,251	\$1,191,954	\$1,191,954

\*Rider appropriations for the historical years are included in the strategy amounts.

2.A. Page 1 of 1

$\geq$
Ы
6
S
ć
$\mathcal{C}$
3
0
$\overline{\alpha}$
0
$\overline{\alpha}$
0
/11/202
0

## 2.B. Summary of Base Request by Method of Finance

87th Regular Session, Agency Submission, Version 1

Automated Budget and Evaluation System of Texas (ABEST)

0					
Agency code: 242 Agency name:		State Commission on Judicial Conduct	ıct		
METHOD OF FINANCING	Exp 2019	Est 2020	Bud 2021	Req 2022	Req 2023
GENERAL REVENUE					
General Revenue Fund  REGULAR APPROPRIATIONS					
Regular Appropriations from MOF Table (2018-19 GAA)	\$1,134,311	8	0\$	8	0\$
Regular Appropriations from MOF Table (2020-21 GAA)	80	\$1,250,126	\$1,259,251	80	0\$
Regular Appropriation	80	80	0\$	\$1,191,954	\$1,191,954
Comments: 2022-23 BLRequest					
LAPSED APPROPRIATIONS					
Regular Appropriations from MOF Table (2018-19 GAA)	\$(3,991)	0\$	0\$	0\$	\$0
Regular Appropriations from MOF Table (2020-21 GAA)	0\$	\$(125,469)	0\$	0\$	0\$
Comments: 5% Budget Reduction for 2020-21 GAA					

59PN
4,1
~··
$\alpha$
$\alpha$
5
9/11/2020

2.B. Summary of Base Request by Method of Finance

87th Regular Session, Agency Submission, Version 1

Automated Budget and Evaluation System of Texas (ABEST)

Agency code: 242	Agency name:	State Commissio	State Commission on Judicial Conduct	uct		
METHOD OF FINANCING	4	Exp 2019	Est 2020	Bud 2021	Req 2022	Req 2023
GENERAL REVENUE						
UNEXPENDED BALANCES AUTHORITY						
SB 500, 86th Leg, Regular Session		\$60,626	80	0\$	0\$	\$0
HB 1, 86th Leg, Regular Session		80	\$(100,000)	\$100,000	0\$	0\$
TOTAL, General Revenue Fund	81,	\$1,190,946	\$1,024,657	\$1,359,251	\$1,191,954	\$1,191,954
TOTAL, ALL GENERAL REVENUE	81,	\$1,190,946	\$1,024,657	\$1,359,251	\$1,191,954	\$1,191,954
GRAND TOTAL	81,	\$1,190,946	\$1,024,657	\$1,359,251	\$1,191,954	\$1,191,954
FULL-TIME-EQUIVALENT POSITIONS REGULAR APPROPRIATIONS						
Regular Appropriations from MOF Table (2018-19 GAA)		14.0	0.0	0.0	0.0	0.0
Regular Appropriations from MOF Table (2020-21 GAA)		0.0	14.0	14.0	14.0	14.0
TOTAL, ADJUSTED FTES		14.0	14.0	14.0	14.0	14.0

Req 2023

of Finance
Method
Request by
of Base
Summary
Ä,

87th Regular Session, Agency Submission, Version 1

Automated Budget and Evaluation System of Texas (ABEST)

Req 2022 **Bud 2021** State Commission on Judicial Conduct Est 2020 Exp 2019 Agency name: METHOD OF FINANCING 242 Agency code:

NUMBER OF 100% FEDERALLY FUNDED FTEs

ense	
t of Expense	
<b>J</b> 0 1	
ject	
Ö	
by	
.C. Summary of Base Request by Object	
2	
3ase	
of]	
ľ	
ımma	
S	
ij	

87th Regular Session, Agency Submission, Version 1 Automated Budget and Evaluation System of Texas (ABEST)

2	242 State Commission on Judicial Conduct	Judicial Conduct			
OBJECT OF EXPENSE	Exp 2019	Est 2020	Bud 2021	BL 2022	BL 2023
1001 SALARIES AND WAGES	\$920,586	\$894,083	\$1,051,985	\$1,000,000	\$1,000,000
1002 OTHER PERSONNEL COSTS	\$103,745	\$21,030	\$24,931	\$24,931	\$24,931
2001 PROFESSIONAL FEES AND SERVICES	\$20,687	86,809	\$103,900	\$5,000	\$5,000
2003 CONSUMABLE SUPPLIES	\$3,141	\$2,600	\$5,500	\$3,000	\$3,000
2004 UTILITIES	\$936	\$775	\$1,200	\$1,320	\$1,320
2005 TRAVEL	\$85,060	\$53,486	\$80,000	\$80,000	\$80,000
2006 RENT - BUILDING	\$3,576	\$2,872	\$2,600	\$3,620	\$3,620
2007 RENT - MACHINE AND OTHER	\$1,716	\$1,573	\$2,600	\$2,000	\$2,000
2009 OTHER OPERATING EXPENSE	\$51,499	\$41,429	\$86,535	\$72,083	\$72,083
OOE Total (Excluding Riders)	\$1,190,946	\$1,024,657	\$1,359,251	\$1,191,954	\$1,191,954
OOE Total (Riders) Grand Total	\$1,190,946	\$1,024,657	\$1,359,251	\$1,191,954	\$1,191,954

2.C.1. Operating Costs Detail ~ Base Request

9/11/2020 5:34:00PM

Date: Time:

> 87th Regular Session, Agency Submission, Version 1 Automated Budget and Evaluation System of Texas (ABEST)

Agency Code: 242 Agency: State Commission on Judicial Conduct

BASE REQUEST STRATEGY: 1-1-1 Administration and Enforcement

### 15 25 400 25 6,500 0 4,500 300 1,250 200 000,01 10,000 6,000 9,000 Requested 25 400 25 6,500 4,500 300 1,250 200 0 10,000 0,000 9,000 5,000 Requested 25 400 25 6,500 3,500 4,500 300 1,180 200 10,000 5,810 0,000 9,000 4,750 Budgeted 5,810 385 3,090 4,276 24 1,075 2,585 7,960 4,527 4,430 Estimated 25 328 16 4,507 392 888 3,560 9,105 \$7,095 5,903 8,743 6,331 4,603 Expended Telephone/Communication Services Maintenance & Repair - Equipment Registration, Training, Membership Computer Equipment - Expensed Payroll Health Insurance Contrib. Interest Paid on Delay Payments Computer Software / Upgrades Case Management System Court Reporter Expenses Subscriptions/Periodicals Printing & Reproduction Reimbursement to TWC Additional Retirement SORM Assessment Freight/Delivery Type of Expense Westlaw/Lexis Awards Code

\$57,215

\$57,215

\$60,205

\$44,455

\$51,499

Fotal, Operating Costs

₽
_
_
0
4.
:37
2
_
$\circ$
C1
02
/2020
11/202
_

## 2.D. Summary of Base Request Objective Outcomes

87th Regular Session, Agency Submission, Version 1 Automated Budget and Evaluation system of Texas (ABEST)

2	242 State Commission on Judicial Conduct	l Conduct			
Goal/ Objective / Outcome	Exp 2019	Est 2020	Bud 2021	BL 2022	BL 2023
1 Administration and Enforcement I Administration and Enforcement					
KEY 1 Percentage of Cases Disposed					
	92.00%	77.60%	90.50%	91.50%	92.40%

2.E. Summary of Exceptional Items Request

DATE: 9/11/2020 TIME: 5:34:01PM

> 87th Regular Session, Agency Submission, Version 1 Automated Budget and Evaluation System of Texas (ABEST)

Agency code: 242		Agency name:	State Comm	Agency name: State Commission on Judicial Conduct	nduct			
		2022			2023		Bien	Biennium
Priority Item	GR and GR/GR Dedicated	All Funds	FTES	GR Dedicated	All Funds	FTES	GR and GR Dedicated	All Funds
1 New Legal Rider Request 702-1 2 Additional FTE	\$100,000	\$100,000	0.0	\$100,000	\$100,000	0.0	\$200,000	\$200,000
Total, Exceptional Items Request	\$153,000	\$153,000	15.0	\$153,000	\$153,000	15.0	\$306,000	\$306,000
Method of Financing General Revenue General Revenue - Dedicated Federal Funds Other Funds	\$153,000	\$153,000		\$153,000	\$153,000		\$306,000	\$306,000
	\$153,000	\$153,000		\$153,000	\$153,000		8306,000	\$306,000
Full Time Equivalent Positions			15.0			15.0		

Number of 100% Federally Funded FTEs

2.F. Summary of Total Request by Strategy 87th Regular Session, Agency Submission, Version 1 Automated Budget and Evaluation System of Texas (ABEST)

5:34:02PM 9/11/2020

TIME: DATE:

Agency code: 242	Agency name:	State Commission on Judicial Conduct	onduct				
Goal/Objective/STRATEGY		Base	Base	Exceptional	Exceptional	Total Request	Total Request
1 Administration and Enforcement							
1 Administration and Enforcement							
1 ADMINISTRATION AND ENFORCEMENT	MENT	\$1,191,954	\$1,191,954	\$153,000	\$153,000	\$1,344,954	\$1,344,954
TOTAL, GOAL 1		\$1,191,954	\$1,191,954	\$153,000	\$153,000	\$1,344,954	\$1,344,954
TOTAL, AGENCY STRATEGY REQUEST		\$1,191,954	81,191,954	\$153,000	\$153,000	\$1,344,954	\$1,344,954
TOTAL, AGENCY RIDER APPROPRIATIONS REQUEST							
GRAND TOTAL, AGENCY REQUEST		\$1,191,954	\$1,191,954	\$153,000	\$153,000	\$1,344,954	\$1,344,954

2.F. Summary of Total Request by Strategy 87th Regular Session, Agency Submission, Version 1 Automated Budget and Evaluation System of Texas (ABEST)

5:34:02PM 9/11/2020

TIME: DATE:

Agency code: 242	Agency name:	State Commission on Judicial Conduct	Conduct				
Goal/Objective/STRATEGY		Base	Base	Exceptional	Exceptional	Total Request	Total Request
General Revenue Funds:							
1 General Revenue Fund		\$1,191,954	\$1,191,954	\$153,000	\$153,000	\$1,344,954	\$1,344,954
		\$1,191,954	\$1,191,954	\$153,000	\$153,000	\$1,344,954	\$1,344,954
TOTAL, METHOD OF FINANCING		\$1,191,954	\$1,191,954	\$153,000	\$153,000	\$1,344,954	\$1,344,954
FULL TIME EQUIVALENT POSITIONS		14.0	14.0	15.0	15.0	29.0	29.0

2.G. Summary of Total Request Objective Outcomes

Time: 5:34:02PM Date: 9/11/2020 87th Regular Session, Agency Submission, Version 1 Automated Budget and Evaluation system of Texas (ABEST)

	Total	±	7707				2,002.00% 2,082.00%
		Excp	5707				2,082.00%
mission on Judicial Conduct		Excp					2,002.00%
Agency name: State Commission on		BL 2023					92.40%
	Goal/ Objective / Outcome	BL 2022		Administration and Enforcement	Administration and Enforcement	1 Percentage of Cases Disposed	91.50%
Agency code: 242	Goal/ Object			1	-	KEY	

3.A. Strategy Request
87th Regular Session, Agency Submission, Version 1
Automated Budget and Evaluation System of Texas (ABEST)

	242 State Commission on Judicial Conduct	dicial Conduct			
GOAL: 1 Administration and Enforcement					
OBJECTIVE: 1 Administration and Enforcement			Service Categories:	es:	
STRATEGY: 1 Administration and Enforcement			Service: 01	Income: A.2	Age: B.3
CODE DESCRIPTION	Exp 2019	Est 2020	Bud 2021	BL 2022	BL 2023
Output Measures:					
1 Number of Cases Pending	806.00	1,205.00	1,176.00	1,292.00	1,409.00
2 Number of Presentations on Judicial Ethics at Conferences	20.00	20.00	20.00	20.00	20.00
and Meetings 3 Formal Proceeding Suspension or Amicus Curiae Cases	00 2	4 00	7 00	00 2	00 8
4 Cases Requesting Reconsideration Disposed	19.00	20.00	20.00	20.00	20.00
5 Number of Cases Disposed	1,694.00	1,230.00	1,723.00	1,802.00	1,882.00
6 Ethics Calls Taken by Staff	500.00	350.00	500.00	500.00	500.00
Efficiency Measures:					
1 Average Time for Case Resolution	90.9	00.9	5.90	5.70	5.70
2 Average Cost Per Judge Assisted by the Amicus Curiae Program	0.00	0.00	0.00	0.00	0.00
Explanatory/Input Measures:					
1 Number of Cases Filed	1,849.00	1,585.00	2,020.00	2,081.00	2,143.00
2 Number of Post-sanction Appeals	3.00	2.00	4.00	8.00	10.00
3 Amicus Curiae Assistance	0.00	0.00	0.00	0.00	0.00
Objects of Expense: 1001 SALARIES AND WAGES	\$920,586	\$894,083	\$1,051,985	\$1,000,000	\$1,000,000

3.A. Page 1 of 4

3.A. Strategy Request
87th Regular Session, Agency Submission, Version 1
Automated Budget and Evaluation System of Texas (ABEST)

TIVE: 1 Adm  GGY: 1 Adm  GGY: 1 Adm  DESCRIPTI  OTHER PERSONN  PROFESSIONAL F  CONSUMABLE SU  UTILITIES  TRAVEL  RENT - BUILDING  RENT - BUILDING  RENT - MACHINE  OTHER OPERATIN  OF Financing:  General Revenue Fu  TAL, MOF (GENERA  METHOD OF FINA)	242 State Commission on Judicial Conduct	inistration and Enforcement Service Categories:	inistration and Enforcement A.2 Age: B.3	ON Exp 2019 Est 2020 Bud 2021 BL 2022 BL 2023	EL COSTS \$24,931 \$24,931 \$24,931 \$24,931	EES AND SERVICES \$20,687 \$6,809 \$103,900 \$5,000 \$5,000	\$3,141 \$2,600 \$5,500 \$3,000	\$936 \$775 \$1,200 \$1,320 \$1,320	\$85,060 \$53,486 \$80,000 \$80,000 \$80,000	\$3,576 \$2,872 \$2,600 \$3,620 \$3,620	AND OTHER \$1,716 \$1,573 \$2,600 \$2,000 \$2,000	NG EXPENSE \$51,499 \$41,429 \$86,535 \$72,083 \$72,083	NSE \$1,190,946 \$1,024,657 \$1,359,251 \$1,191,954 \$1,191,954		ind \$1,190,946 \$1,024,657 \$1,359,251 \$1,191,954 \$1,191,954	AL REVENUE FUNDS) \$1,190,946 \$1,024,657 \$1,359,251 \$1,191,954 \$1,191,954	NCE (INCLUDING RIDERS) \$1,191,954 \$1,191,954	NCE (EXCLUDING RIDERS) \$1,190,946 \$1,024,657 \$1,359,251 \$1,191,954 \$1,191,954	
GOAL: OBJECT OBJECT STRATI 1002 2003 2004 2005 2006 2007 2009 1 SUBTO		GOAL: 1 Administration and Enforcement OBJECTIVE: 1 Administration and Enforcement	STRATEGY: 1 Administration and Enforcement	DESCRIPTION	1002 OTHER PERSONNEL COSTS	1 PROFESSIONAL FEES AND SERVICES	2003 CONSUMABLE SUPPLIES	2004 UTILITIES	2005 TRAVEL	2006 RENT - BUILDING	2007 RENT - MACHINE AND OTHER	2009 OTHER OPERATING EXPENSE	TOTAL, OBJECT OF EXPENSE	Method of Financing:	1 General Revenue Fund	SUBTOTAL, MOF (GENERAL REVENUE FUNDS)	TOTAL, METHOD OF FINANCE (INCLUDING RIDERS)	TOTAL, METHOD OF FINANCE (EXCLUDING RIDERS)	

3.A. Page 2 of 4

### 3.A. Strategy Request

87th Regular Session, Agency Submission, Version 1 Automated Budget and Evaluation System of Texas (ABEST)

## 242 State Commission on Judicial Conduct

BL 2022 Income: A.2 Service Categories: Service: 01 **Bud 2021** Est 2020 Exp 2019 Administration and Enforcement Administration and Enforcement Administration and Enforcement DESCRIPTION OBJECTIVE: STRATEGY: GOAL: CODE

BL 2023

Age: B.3

## STRATEGY DESCRIPTION AND JUSTIFICATION:

conduct on and off the bench. The agency investigates allegations of judicial misconduct or disability, and takes appropriate action, including sanction, education, or the The SCJC promotes public confidence in the integrity, independence, and impartiality of the judiciary while encouraging judges to maintain high ethical standards of filing of formal proceedings that could result in the judge's censure or removal from office.

# EXTERNAL/INTERNAL FACTORS IMPACTING STRATEGY:

Funding to enable the agency to conduct at least six meetings per year, to handle its current and forecast caseloads, and to retain current experienced staff are key factors in the agency's ability to meet its key performance measure.

# EXPLANATION OF BIENNIAL CHANGE (includes Rider amounts):

EXPLANATION OF BIENNIAL CHANGE	\$ Amount Explanation(s) of Amount (must specify MOFs and FTEs)		S0 Total of Explanation of Biennial Change
BIENNIAL	CHANGE	80	
STRATEGY BIENNIAL TOTAL - ALL FUNDS	Baseline Request (BL 2022 + BL 2023)	\$2,383,908	
STRATEGY BIENNIAL	Base Spending (Est 2020 + Bud 2021) Baseline Request	\$2,383,908	

3.A. Strategy Request
87th Regular Session, Agency Submission, Version 1
Automated Budget and Evaluation System of Texas (ABEST)

### SUMMARY TOTALS:

OBJECTS OF EXPENSE:	\$1,190,946	\$1,024,657	\$1,359,251	\$1,191,954	\$1,191,954
METHODS OF FINANCE (INCLUDING RIDERS):				\$1,191,954	\$1,191,954
METHODS OF FINANCE (EXCLUDING RIDERS):	\$1,190,946	\$1,024,657	\$1,359,251	\$1,191,954	\$1,191,954
FULL TIME EQUIVALENT POSITIONS:	14.0	14.0	14.0	14.0	14.0

3.A. Page 4 of 4

87th Regular Session, Agency Submission, Version 1

5:34:03PM 9/11/2020

DATE: TIME:

Automated Budget and Evaluation System of Texas (ABEST)

Agency name: 242 Agency code:

DESCRIPTION

CODE

State Commission on Judicial Conduct

Excp 2023

Excp 2022

Outside Legal Expenses ž IT Component: Item Name: Item Priority:

Yes Anticipated Out-year Costs:

Involve Contracts > \$50,000:

Administration and Enforcement Includes Funding for the Following Strategy or Strategies: 01-01-01

**OBJECTS OF EXPENSE:** 

PROFESSIONAL FEES AND SERVICES 2001

100,000 \$100,000

100,000 \$100,000 100,000

100,000

\$100,000

\$100,000

TOTAL, OBJECT OF EXPENSE

METHOD OF FINANCING:

General Revenue Fund

TOTAL, METHOD OF FINANCING

### DESCRIPTION / JUSTIFICATION:

Due to the frequency of external proceedings, the Agency is requesting special funding to cover the costs of litigation and the work of outside counsel in the defense of the pending lawsuits, both of which the OAG has declined representation, and to address the external litigation costs related to reviews of the agency's decisions in judicial discipline cases via Special Court of Review i.e. court reporters fees, subpoena fees, witness fees (expert and fact witnesses) and service of process fees.

## EXTERNAL/INTERNAL FACTORS:

External factors are the increased occurrence of lawsuits being initiated against the Commission in their official capacity, and the frequently with which the Attorney General has declined representation in defense of those lawsuits.

### PCLS TRACKING KEY:

# DESCRIPTION OF ANTICIPATED OUT-YEAR COSTS:

This Rider would only be used if the agency incurs external litigation cost.

9/11/2020 5:34:03PM

DATE: TIME:

87th Regular Session, Agency Submission, Version 1

Automated Budget and Evaluation System of Texas (ABEST)

Excp 2023

Excp 2022

Agency code: 242 Agency name:

CODE DESCRIPTION

ESTIMATED ANTICIPATED OUT-YEAR COSTS FOR ITEM:

2026	\$100,000
2025	\$100,000
2024	\$100,000
1	l

87th Regular Session, Agency Submission, Version 1

5:34:03PM 9/11/2020

DATE: TIME:

Automated Budget and Evaluation System of Texas (ABEST)

Agency name: 242 Agency code:

DESCRIPTION CODE

State Commission on Judicial Conduct

Excp 2023

Excp 2022

Additional FTE Item Name: Item Priority:

ž

Yes IT Component:

Anticipated Out-year Costs: Involve Contracts > \$50,000:

Administration and Enforcement Includes Funding for the Following Strategy or Strategies: 01-01-01

**OBJECTS OF EXPENSE:** 

SALARIES AND WAGES 1001

OTHER PERSONNEL COSTS 1002

1,500

1,500

1,500

50,000

\$53,000

\$53,000

50,000

\$53,000 53,000

15.00

53,000 \$53,000

OTHER OPERATING EXPENSE 2009

TOTAL, OBJECT OF EXPENSE

METHOD OF FINANCING:

General Revenue Fund

TOTAL, METHOD OF FINANCING

FULL-TIME EQUIVALENT POSITIONS (FTE):

DESCRIPTION / JUSTIFICATION:

review of social media conduct of which the Commission is authorized to initiate a complaint on its own motion, it will alleviate the responsibility from other investigators from The expected effect of this additional position is to increase the Agency's capacity to dispose of approximately 200 cases/year. This would likely ensure that the would be able to resolve at least as many complaints as it receives in a given year, even with expected increased filings, and may provide the Agency the ability to reduce the backlog of complaints that have been developing since FY2015. Further, as this position would entail an additional responsibility with respect to conducting a regular and standard spending time on those social media cases and enable them to focus on case dispositions with respect to actual filed complaints.

### EXTERNAL/INTERNAL FACTORS:

External factors include increased number of complaints received each year, as well as the number of social media misconduct cases that are initiated by the Commission on its own motion, which leads to an increased backlog of pending cases. Internal factors include inter-agency reorganizations which combined the Deputy Director position with the Deputy General Counsel position in order to reach the request 5% budget reduction for FY 20-21.

### PCLS TRACKING KEY:

87th Regular Session, Agency Submission, Version 1

9/11/2020 5:34:03PM

DATE: TIME:

Automated Budget and Evaluation System of Texas (ABEST)

Agency code: 242 Agency name:

State Commission on Judicial Conduct

Excp 2023 Excp 2022 DESCRIPTION CODE

# DESCRIPTION OF ANTICIPATED OUT-YEAR COSTS:

This is a request for an additional FTE.

# ESTIMATED ANTICIPATED OUT-YEAR COSTS FOR ITEM:

2026	\$53,000
2025	\$53,000
2024	\$53,000

## 4.B. Exceptional Items Strategy Allocation Schedule

DATE: 9/11/2020 TIME: 5:34:03PM

lar Session, Agency Submission, Version 1	Sudget and Evaluation System of Texas (ABEST)
87th Regula	Automated B

State Commission on Judicial Conduct

Agency name:

242

Agency code:

Code Description		Excp 2022	Excp 2023
Item Name:	Outside Legal Expenses		
Allocation to Strategy:	1-1-1 Administration and Enforcement		
STRATEGY IMPACT ON OUTCOME MEASURES:	IE MEASURES:		
1 Percentage of Cases Disposed	ases Disposed	1,802.00%	1,882.00%
OUTPUT MEASURES:			
1 Number of Cases Pending	es Pending	1,092.00	1,209.00
EFFICIENCY MEASURES:			
1 Average Time for Case Resolution	or Case Resolution	5.00	4.80
EXPLANATORY/INPUT MEASURES:	:S3:		
1 Number of Cases Filed	es Filed	2,081.00	2,143.00
OBJECTS OF EXPENSE:			
2001 PROFE	PROFESSIONAL FEES AND SERVICES	100,000	100,000
TOTAL, OBJECT OF EXPENSE	' '	\$100,000	\$100,000
METHOD OF FINANCING:			
1 General Revenue Fund	evenue Fund	100,000	100,000
TOTAL, METHOD OF FINANCING		\$100,000	\$100,000
FULL-TIME EQUIVALENT POSITIONS (FTE):	IONS (FTE):	0.0	0.0

## 4.B. Exceptional Items Strategy Allocation Schedule

87th Regular Session, Agency Submission, Version 1	Automated Budget and Evaluation System of Texas (ABEST)

State Commission on Judicial Conduct

Agency name:

242

Agency code:

DATE: 9/11/2020 TIME: 5:34:03PM

Code Description			Excp 2022	Excp 2023
Item Name:	Additional FTE			
Allocation to Strategy:	1-1-1	Administration and Enforcement		
STRATEGY IMPACT ON OUTCOME MEASURES:	OME MEASURES:			
1 Percentage o	1 Percentage of Cases Disposed		2,002.00%	1,682.00%
OUTPUT MEASURES:				
1 Number of Cases Pending	Cases Pending		1,092.00	1,209.00
EFFICIENCY MEASURES:				
1 Average Tim	1 Average Time for Case Resolution		5.20	4.70
EXPLANATORY/INPUT MEASURES:	JRES:			
1 Number of Cases Filed	Cases Filed		2,239.00	2,446.00
<b>OBJECTS OF EXPENSE:</b>				
1001 SAL	SALARIES AND WAGES		50,000	50,000
1002 OTH	OTHER PERSONNEL COSTS		1,500	1,500
2009 OTH	OTHER OPERATING EXPENSE		1,500	1,500
TOTAL, OBJECT OF EXPENSE			\$53,000	853,000
METHOD OF FINANCING:				
1 Genera	1 General Revenue Fund	ı	53,000	53,000
TOTAL, METHOD OF FINANCING	NG	ı	\$53,000	\$53,000
FULL-TIME EQUIVALENT POSITIONS (FTE):	ITIONS (FTE):		15.0	15.0

4.C. Exceptional Items Strategy Request 87th Regular Session, Agency Submission, Version 1 Automated Budget and Evaluation System of Texas (ABEST)

5:34:04PM 9/11/2020 DATE: TIME:

Agency Code:	242	Agency name:	State Commission on Judicial Conduct	Conduct				
GOAL:	1 Administration and Enforcement							
OBJECTIVE:	1 Administration and Enforcement			Service Categories:	ies:			
STRATEGY:	1 Administration and Enforcement			Service: 01 Income:	Income:	A.2	Age: B.3	B.3
CODE DESCRIPTION	PTION				Excp 2022			Excp 2023
TANT VACATE OFF	CHRAFFOX IMBACH ON OTHER METACTHER.							

## STRATEGY IMPACT ON OUTCOME MEASURES:

ases Disposed  es Pending es Disposed ES:  for Case Resolution  E:  MD WAGES  AL FEES AND SERVICES  ATING EXPENSE  of Expense  NG:	2,002.00 % 2,082.00 %	1,092.00 1,009.00 2,002.00 2,082.00	4.90	50,000       50,000         1,500       1,500         100,000       100,000         1,500       1,500         \$153,000       \$153,000
OUTPUT MEASURES:  OUTPUT MEASURES:  1 Number of Cas  5 Number of Cas  5 Number of Cas  Cas  1 Average Time i  ABJECTS OF EXPENSI  1001 SALARIES AN  1002 OTHER PERS  2001 PROFESSION  2009 OTHER OPER  Total, Objects  METHOD OF FINANCI	1 Percentage of Cases Disposed UT MEASURES:	<ul> <li>1 Number of Cases Pending</li> <li>5 Number of Cases Disposed</li> <li>EFFICIENCY MEASURES:</li> </ul>	<ul><li>Average Time for Case Resolution</li><li>OBJECTS OF EXPENSE:</li></ul>	1001 SALARIES AND WAGES 1002 OTHER PERSONNEL COSTS 2001 PROFESSIONAL FEES AND SERVICES 2009 OTHER OPERATING EXPENSE  Total, Objects of Expense  METHOD OF FINANCING:

153,000	\$153,000	15.0
1 General Revenue Fund	Total, Method of Finance	FULL-TIME EQUIVALENT POSITIONS (FTE):

15.0

153,000 \$153,000

## EXCEPTIONAL ITEM(S) INCLUDED IN STRATEGY:

Outside Legal Expenses Additional FTE

	4.C. Exceptional Items Strategy Request 87th Regular Session, Agency Submission, Version 1 Automated Budget and Evaluation System of Texas (ABEST)	DATE: TIME:	9/11/2020 5:34:04PM
	Agency name: State Commission on Judicial Conduct		
Administration and Enforcement			
1 Administration and Enforcement	Service Categories:		
Administration and Enforcement	Service: 01 Income:	A.2 Age:	B.3
	Excp 2022		Excp 2023

# 6.A. Historically Underutilized Business Supporting Schedule

87th Regular Session, Agency Submission, Version 1 Automated Budget and Evaluation System of Texas (ABEST)

9/11/2020 5:34:04PM

Date: Time:

> State Commission on Judicial Conduct Agency: 242 Agency Code:

# COMPARISON TO STATEWIDE HUB PROCUREMENT GOALS

## A. Fiscal Year - HUB Expenditure Information

						Total					Total
Statewide	Procurement		HUB Ex	penditures ]	FY 2018	Expenditures		HUB Exp	enditures FY	2019	Expenditures
<b>HUB Goals</b>	s Category	% Goal	% Goal % Actual	Diff	Actual \$	FY 2018	% Goal	% Actual	Diff	Actual \$	FY 2019
23.7%	23.7% Professional Services	23.7 %	0.0%	-23.7%	80	\$4,925	0.0 %	0.0%	%0.0	80	80
26.0%	26.0% Other Services	26.0 %	40.8%	14.8%	\$14,100	\$34,564	26.0 %	23.3%	-2.7%	\$5,537	\$23,789
21.1%	21.1% Commodities	21.1 %	5.9%	-15.2%	\$1,661	\$27,966	21.1 %	18.7%	-2.4%	\$1,490	\$7,972
	Total Expenditures		23.4%		\$15,761	\$67,455		22.1%		\$7,027	\$31,761

# B. Assessment of Fiscal Year - Efforts to Meet HUB Procurement Goals

### **Attainment:**

The State Commission on Judicial Conduct strives to meet our HUB goals each year. We were able to meet our HUB goals for Other Services in FY18.

### Applicability:

The Heavy Construction, Building Construction, and Special Trade categories are not applicable to our agency.

### Factors Affecting Attainment:

The agency was unable to obtain HUB vendors for Professional Services in FY18, for Other Services in FY19, and Commodity purchases in both FY18 and FY19. Our agency most substantial purchases included outside legal counsel, consultant services for our computer software obtained through a DIR contract, proprietary software licenses and database access fees.

### "Good-Faith" Efforts:

The State Commission on Judicial Conduct has made "good faith" efforts to consider HUB vendors in our purchases and will continue to do so.

6.A. Page 1 of 1

7.B. Direct Administrative and Support Costs

TIME: 5:34:04PM DATE: 9/11/2020

87th Regular Session, Agency Submission, Version I Automated Budget and Evaluation System of Texas (ABEST)

Agency code: 242	Agency name: State Commission on Judicial Conduct	ssion on Judicial Cond	uct		
Strategy	Exp 2019	Est 2020	Bud 2021	BL 2022	BL 2023
1-1-1 Administration and Enforcement					
OBJECTS OF EXPENSE:					
1001 SALARIES AND WAGES	\$127,580	\$124,000	\$129,250	\$129,250	\$129,250
1002 OTHER PERSONNEL COSTS	3,827	3,720	3,878	3,878	3,878
2001 PROFESSIONAL FEES AND SERVICES	1,300	1,300	1,300	1,300	1,300
2003 CONSUMABLE SUPPLIES	500	500	500	200	500
2007 RENT - MACHINE AND OTHER	300	300	300	300	300
2009 OTHER OPERATING EXPENSE	1,000	1,000	1,000	1,000	1,000
Total, Objects of Expense	\$134,507	\$130,820	\$136,228	\$136,228	\$136,228
METHOD OF FINANCING:					
l General Revenue Fund	134,507	130,820	136,228	136,228	136,228
Total, Method of Financing	\$134,507	\$130,820	\$136,228	\$136,228	\$136,228
FULL-TIME-EQUIVALENT POSITIONS (FTE):	1.6	1.6	1.6	1.6	1.6

### DESCRIPTION

The Administrative and Support cost in this strategy are related to the percentage of salaries and related operating costs of agency personnel performing administrative functions.

Percentages for Direct Administration are:

Executive Director: 50% General Counsel: 10%

Staff Services Officer: 100%

Office Manager: 5%

DATE: 9/11/2020 TIME: 5:34:04PM

7.B. Direct Administrative and Support Costs
87th Regular Session, Agency Submission, Version 1
Automated Budget and Evaluation System of Texas (ABEST)

Agency code: 242	Agency name: State Commission on Judicial Conduct	sion on Judicial Cond	inet		
	Exp 2019	Est 2020	Bud 2021	BL 2022	BL 2023
OD AND TOTAL C					
GRAIND TOTALS					
Objects of Expense					
1001 SALARIES AND WAGES	\$127,580	\$124,000	\$129,250	\$129,250	\$129,250
1002 OTHER PERSONNEL COSTS	\$3,827	\$3,720	\$3,878	\$3,878	\$3,878
2001 PROFESSIONAL FEES AND SERVICES	\$1,300	\$1,300	\$1,300	\$1,300	\$1,300
2003 CONSUMABLE SUPPLIES	\$500	\$500	\$500	\$500	\$500
2007 RENT - MACHINE AND OTHER	8300	\$300	\$300	\$300	\$300
2009 OTHER OPERATING EXPENSE	\$1,000	\$1,000	\$1,000	\$1,000	\$1,000
Total, Objects of Expense	\$134,507	\$130,820	\$136,228	\$136,228	\$136,228
Method of Financing					
l General Revenue Fund	\$134,507	\$130,820	\$136,228	\$136,228	\$136,228
Total, Method of Financing	\$134,507	\$130,820	\$136,228	\$136,228	\$136,228
Full-Time-Equivalent Positions (FTE)	1.6	1.6	1.6	1.6	1.6